

Payment Successful Payment Successful

Digital Wallets

A \$4.6 Trillion Opportunity In Your Pocket

Arrow Capital | Digital Wallets | 14 June 2021



Metcalf's law, the law that "the value of a telecommunications network is proportional to the square of the number of connected users of the system," has never had a more powerful example than the growth of the smartphone.

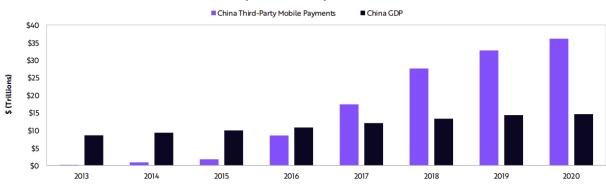
With every new smartphone user, the potential for interconnectivity through chat apps such as WeChat and social media such as Facebook and Snapchat increase exponentially, and it's changing the fabric of global society.

As more consumers become tech savvy the opportunities are endless, especially as we are only just now tapping into the unprecedented potential from global smartphone penetration with 3.2 billion smartphone users in 2020 against a global population of about 7.7 billion, or 41.5 percent according to Statista. Digital payments have evolved tremendously over the past few years, raising the question: where will digital payment technologies take us in the future?

Venmo, Cash App, and venture funded startups are likely to upend traditional banking by activating the mobile phones — the bank branches — in users' pockets and handbags. Today, digital wallets are beginning to penetrate the full traditional financial services stack, including brokerage and lending. Digital wallets could serve as lead generation platforms for commercial activity beyond financial products.

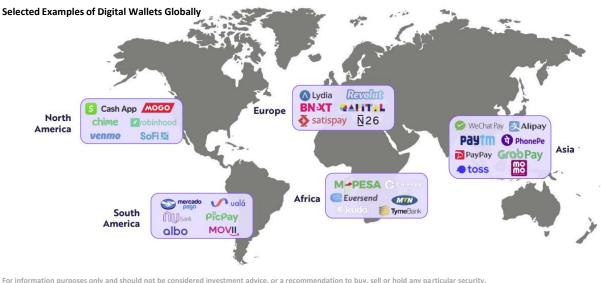
Incubated In China, Mobile Payments Are 2.5x Its GDP

The volume of mobile payments in China has exploded more than 15-fold in just five years, from roughly \$2 trillion in 2015 to an estimated \$36 trillion, nearly three times the size of China's GDP in 2020.



China Third Party Mobile Payments vs. China GDP

Source: ARK Investment Management LLC, 2020 based on data sourced from "2020 China Third-Party Payment Industry Report", iresearch.com.cn, iResearch; "GDP – China", worldbank.org, World Bank, "World Economic Outlook, October 2020: A Long and Difficult Ascent", imf.org, International Monetary Fund (IMF).



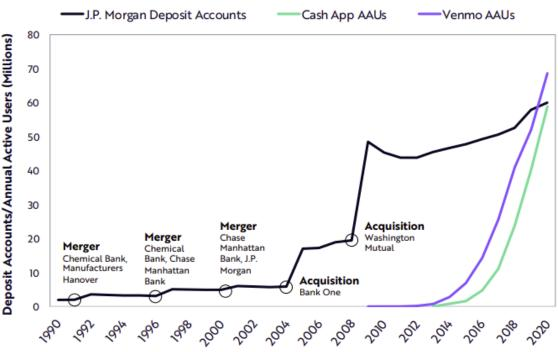
Source: ARK Investment Management LLC. 2020.

Digital Wallets Have Become A Global Phenomenon

In the US, Digital Wallet users are surpassing the number of deposit account holders at the largest financial institutions.

Square's Cash App and PayPal's Venmo each amassed roughly 60 million active users organically in the last 7 and 10 years, respectively, a milestone that took J.P. Morgan more than 30 years and five acquisitions to reach.

At the end of 2020, the number of J.P. Morgan Chase deposit account holders totalled approximately 60 million while Cash App's and Venmo's Annual Active Users (AAUs) scaled to 59 million and 69 million, respectively.

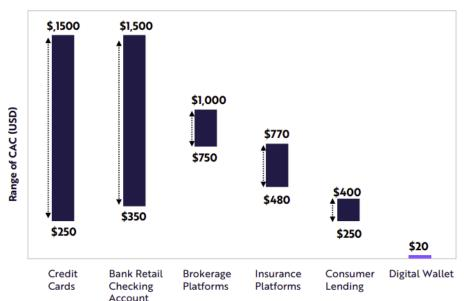


J.P. Morgan Chase Deposit Accounts vs. Cash App and Venmo Annual Active Users (AAUs)

Arrow Capital | Digital Wallets | 14 June 2021

Digital Wallets Can Acquire Customers For A Fraction Of Banks' Customer Acquisition Costs

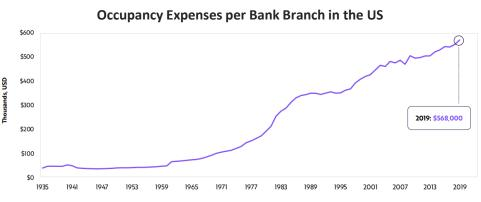
According to ARK's research, compared to the roughly \$1,000 that a traditional financial institution might pay to acquire a new checking account customer, digital wallets invest only \$20 thanks to viral peer-to-peer payment ecosystems, savvy marketing strategies, and dramatically lower cost structures.



Customer Acquisition Costs (CAC) Across Financial Products

Bank Branch Costs Are Rising While Their Utility Is Decreasing

As consumers have abandoned bricks & mortar in favor of mobile banking, bank branches have experienced increased occupancy expenses, which hit a record high of \$568,000 in 2019.



Source: ARK Investment Management LLC, 2020 based on data sourced from: Federal Deposit Insurance Corporation (FDIC) BankFind Historical Data







DUBAI OFFICE

MAURITIUS OFFICE

Unit 609, Index Tower, DIFC, Dubai **Tel:** +971 43966949 **Fax:** +971 43966589 **Email:** <u>info.difc@arrcap.com</u>

Unit 9, Ground Floor, Lighthouse Building, Vivea Business Park, Moka, Mauritius Tel: +230 432 1294 Fax: +230 432 1374

Email: info@arrcap.com

IMPORTANT DISCLAIMER:

This document is based on information from sources which are reliable, but has not been independently verified by Arrow Capital and its subsidiaries ("AC"). The contents of this document may not be reproduced or referenced, either in part or in full, without prior written permission from AC.

This document, provided as a general commentary, is for informational purposes only and is not to be construed as an offer to sell or solicit an offer to buy any financial instruments in any jurisdiction. This does not constitute any form of regulated financial advice, and your independent financial advisor should be consulted prior to taking any investment decision(s).

Information contained herein are those of the author(s) and does not represent the views held by other parties. AC is also under no obligation to update you on any changes made to this document.

AC has taken the reasonable steps to verify the contents of this document, and accept no liability for any loss arising from the use of any information contained herein.

The sentence "Source: Bloomberg, Arrow Capital" depicts data sourced from Bloomberg and analyzed/represented by AC

This presentation contains information obtained from third parties, including ratings from rating agencies. Third-party content providers do not guarantee the accuracy, completeness, timeliness or availability of any information, including ratings, and are not responsible for any errors or omissions (negligent or otherwise), regardless of the cause, or for the results obtained from the use of such content.

This document is prepared by Arrow Capital (DIFC) Limited, which is regulated by Dubai Financial Services Authority ("DFSA"). DFSA has no responsibility for reviewing, verifying and approving the contents of this document and/or other associated documents.

The report is a courtesy of Ark invest. The integrality of the report can be publicly found on the following link: <u>https://ark-invest.com/white-papers/</u>. Any stock examples and images used in this article are not intended to represent recommendations to buy or sell, neither is it implied that they will prove profitable in the future. It is not known whether they will feature in any future portfolio produced by us. Any individual examples will represent only a small part of the overall portfolio and are inserted purely to help illustrate our investment style.